

# **Annual Report**

of the

# West Virginia Racing Commission

to the

# Governor

of the

# State of West Virginia



2015

Jack Rossi, Chairman Bill Phillips, Member Greg McDermott, Member

Joseph Moore, Executive Director

#### **Table of Contents**

Table of Contents	2
Commissioners' Letter	5
Welcome: WV Racing Commission Executive Director	7
Introduction	8
Origin of the West Virginia Racing Commission	8
Mission Statement	8
Revenues	
Summary of Special Revenue Accounts	
Administration/Inspections Fund	8
Medical Fund	
West Virginia Greyhound Administration, Promotion, and Education Fund	
West Virginia Thoroughbred Administration and Promotion Fund	
Industry Takes a Look Into the Future	
Disbursements	
Monthly Greyhound Distribution Review	
Tracks – Summary	
Charles Town Races – Live	
Charles Town Races – Live Export	
Charles Town Races – Simulcast	
Charles Town Races – In-State Simulcast	
Grade II 2015 West Virginia Derby	
DeShawn Parker	28
Mountaineer Park – Summary	
Mountaineer Park – Live	
Mountaineer Park - Live Export	
Mountaineer Park - Simulcast	
Mountaineer Park – In-State Simulcast	33
Mardi Gras - Summary	34
Mardi Gras - Live	36
Mardi Gras - Live Export	37 38
Mardi Gras - Simulcast	36 39
Mardi Gras – In-State Simulcast	
Wheeling Island – Summary Wheeling Island – Live	
Wheeling Island – Live	
Wheeling Island – Simulcast	43 44
Wheeling Island – In-State Simulcast	45
Greenbrier	47

Total Handle, State Share, and Daily Tax by Year	49
West Virginia Racing Commission	51
Commissioners	
Jack Rossi, Chairman	
Greg McDermott	
Bill Phillips	51
Miscellaneous	53
Track	55
Proximities	
Mileages	55
Organization Chart	57
Wagering Handles	
Thoroughbred Wagering Handles Not Greater Than \$280,000 Per Day	58
Thoroughbred Wagering Handles Greater Than \$280,000 Per Day	59
Fiscal Year 2015	60
Supplemental Information	60
Thoroughbred Development Fund 2014 Payouts by Track	62
Racing and Simulcast Calendars	64
for 2016	64
Hollywood Casino at Charlestown Races	65
Mountaineer Casino Racetrack and Resort	
Mardi Gras Casino and Resort	67
Wheeling Island Hotel * Casino * Racetrack	68
Occupational Permits Issued 2015	
Occupational Permits Issued 2015 – Thoroughbreds	71
Occupational Permits Issued 2015 – Greyhounds	72

#### **Commissioners' Letter**

Joseph K Moore

**Executive Director** 

900 Pennsylvania Ave. Suite 533 Charleston, WV 25302



Office: (304) 558-2150 Fax: (304) 558-6319

STATE OF WEST VIRGINIA
DEPARTMENT OF REVENUE
WEST VIRGINIA RACING COMMISSION
Earl Ray Tomblin

Governor

January 29, 2016

The Honorable Earl Ray Tomblin Governor of West Virginia

On behalf of the West Virginia Racing Commission, it is our honor and privilege to submit to you the nineteenth Annual Report of the West Virginia Racing Commission for the period covering January 1, 2015 through December 31, 2015, inclusively.

This is accordance with Section 4, Article 23, Chapter 10 of the Official Code of West Virginia, 1931, as amended.

Jack Rossi

Respectfully yours,

Chairman

Web site: www.racing.wv.gov

#### **Welcome: WV Racing Commission Executive Director**

Joseph K Moore
Executive Director

900 Pennsylvania Ave. Suite 533 Charleston, WV 25302



Office: (304) 558-2150 Fax: (304) 558-6319

# STATE OF WEST VIRGINIA DEPARTMENT OF REVENUE WEST VIRGINIA RACING COMMISSION Earl Ray Tomblin Governor

I am very pleased to provide the 2015 Annual Report of the West Virginia Racing Commission.

The racing industry in West Virginia is made up of many dedicated men and women who play integral parts in delivering a product to customers who get the opportunity to share in the excitement of thoroughbred and greyhound racing. Through live racing or a simulcast broadcast to a mix of customers around the world, the excitement that comes from the competition of racing is easy to see. The West Virginia Racing Commission recognizes the impact of the racing industry around the state and is pleased to do its part in supporting the hardworking men and women of the industry through providing incentives to West Virginia owners, breeders and trainers.

Ensuring the integrity of the sport in West Virginia requires the WVRC to be diligent in assuring that the sport is competitive and fair. The WVRC has strengthened our oversight of racing operations by continuing to update our rules of racing, expand the number of medications that we monitor in daily samples at our facilities and working with national organizations to make sure that we remain among the country's leaders in ensuring that our regulations are current and effective. The WVRC employees and our Commissioners remain dedicated to continuous improvement of the agency operations and the industry as a whole.

We appreciate the opportunity to serve the State of West Virginia and the public. Please contact our office for any assistance you may need.

Sincerely,

Joe Moore

Web site: www.racing.wv.gov

#### Introduction

# Origin of the West Virginia Racing Commission

The Commission was created under the provisions of Chapter 19, Article 23, Section 1 (the Act), of the Code of West Virginia 1931, as amended. Under the Act, the Commission is charged with the promotion of thoroughbred horse and greyhound dog breeding in the state of West Virginia, and "has full jurisdiction over and shall supervise all horse race meetings, all dog race meetings, and all persons involved in the holding or conducting of horse or dog race meetings."

#### **Mission Statement**

The mission of the West Virginia Racing Commission includes assuring the patrons of thoroughbred and greyhound racing that, both in fact and appearance, the laws and rules of racing are enforced through regulation and supervision to provide the patrons a high degree of confidence in the integrity of the races.



Wheeling Island in Action

#### Revenues

# Summary of Special Revenue Accounts

In order to achieve its legislative mandate and mission, the WV Racing Commission operates the following special revenue accounts.



Charles Town Races & Slots

# Administration/Inspections Fund

- Provides personnel on-site each race day at the racetracks to enforce the rules and laws of racing.
- Operates the on-site testing areas to collect samples from over 15,000 thoroughbreds and greyhounds annually to analyze for illegal drugs and substances.
- Issue occupational permits each day while collecting the appropriate fees and permit and are, accordingly, displaying the appropriate identification badges.
- Provides hearings through the Board of Stewards and Board of Judges for racing rules violations by the occupational permit holder; collects the fines resulting from hearings.

 Calculates and collects each race day the amounts due to recipients as set forth by statute



Mountaineer Park

#### **Medical Fund**

- Identifies occupational permit holders potentially eligible for the Medical Account (approximately 3,000).
- Informs the occupational permit holders who have no insurance that this account is available to assist them and that certain criteria must be met before receiving any benefits.

#### West Virginia Greyhound Administration, Promotion, and Education Fund

- Provides administrative support for WV Greyhound Development fund activities by performing the following functions:
- Inspects breeding farms and sites in West Virginia to confirm whelping (birth) of greyhounds in West Virginia.

- Ensure that all West Virginia residency requirements are met when acquiring or leasing a dam for breeding.
- Processes documentation of eligible West Virginia residents and eligible greyhounds in order to participate in the program.

#### West Virginia Thoroughbred Administration and Promotion Fund

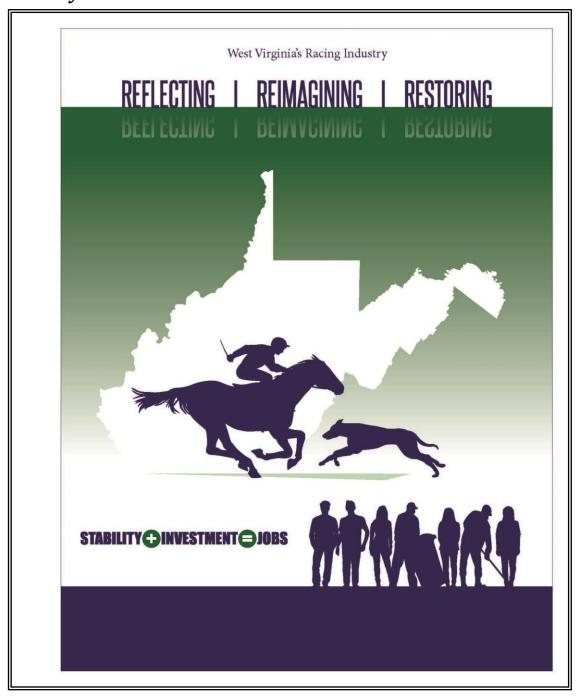
Provides administrative support for WV Thoroughbred Development Fund activities by performing the following functions:

- Inspects thoroughbred farms and sites in West Virginia to confirm foaling (birth) of thoroughbreds in West Virginia.
- Inspects the accredited West Virginia sires to confirm year-round residency in West Virginia.
- Processes documentation of eligible West Virginia residents and eligible thoroughbreds in order to participate in the program.



New Hotel at Tri-State Races

#### Industry Takes a Look Into the Future



On June 2, 2015 the West Virginia Racing Commission passed a resolution to establish a committee given the task to study current conditions and provide ideas to preserve, protect and enhance the racing industry in West Virginia. The committee consisted of 20 members who represented all facets of the racing industry. On October 19, 2015, the West Virginia Racing Commission was presented with the report on the West Virginia Racing Industry entitled Reflecting, Reimagining & Restoring. The report provides a brief history of the industry and its contribution to the State's economy. It further reviews the challenges and possible solutions. More importantly, the report is an attempt to provide reasonable suggestions for ideas to enhance West Virginia's racing industry and to preserve the thousands of jobs it provides to the residents of West Virginia.

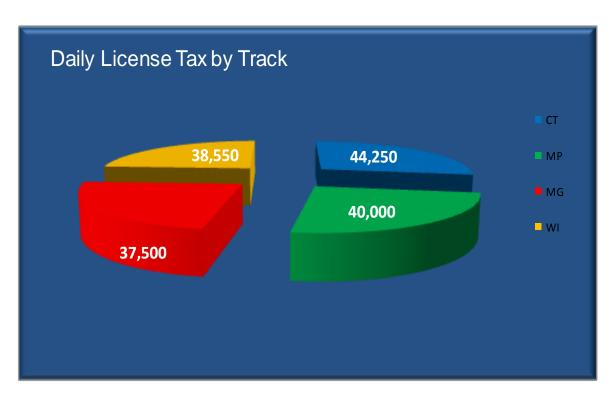
# **Special Revenue Fund Revenue Summary**

Special Rever	nue Fund Revenue Summary		
State Commis	sion Share (Pari-Mutuel Tax) Wagering on:		
	Thoroughbred Tracks	776,620.00	
	Grey hound Tracks	984,524.00	
	Total	1,761,144.00	
Daily License	Tax Paid to State by:		
	Thoroughbred Associations - \$250.00 per race day	84,250.00	
	Grey hound Associations - \$150.00 per race day	76,050.00	
	Total	160,300.00	
Occupational L	License Fees collected:		
	PNGI Charles Town Races	151,430.00	
	Mountaineer Racetrack	50,126.00	
	Mardi Gras	37,365.00	
	Wheeling Downs	32,450.00	
	Total	271,371.00	
Fines Imposed	d & Collected		
	PNGI Charles Town Races	33,250.00	
	Mountaineer Racetrack	9,115.00	
	Mardi Gras	1,000.00	
	Wheeling Downs	1,425.00	
	Total	44,790.00	
Total All Source	es	\$2,237,605.00	

## Daily License Tax by Track & Meet

Daily License Tax by Track & Meet	СТ	MP	MG	WI	All Tracks
Winter Meet (Jan 1 - Mar 31)	9,000.00	5,000.00	8,700.00	9,000.00	31,700.00
Spring Meet (Apr 1 - Jun 30)	12,000.00	16,000.00	9,000.00	9,750.00	46,750.00
Summer Meet (Jul 1 - Sep 30)	12,250.00	16,250.00	9,900.00	9,900.00	48,300.00
Fall Meet (Oct 1 - Dec 31)	11,000.00	2,750.00	9,900.00	9,900.00	33,550.00
All Meets	44,250.00	40,000.00	37,500.00	38,550.00	\$160,300.00

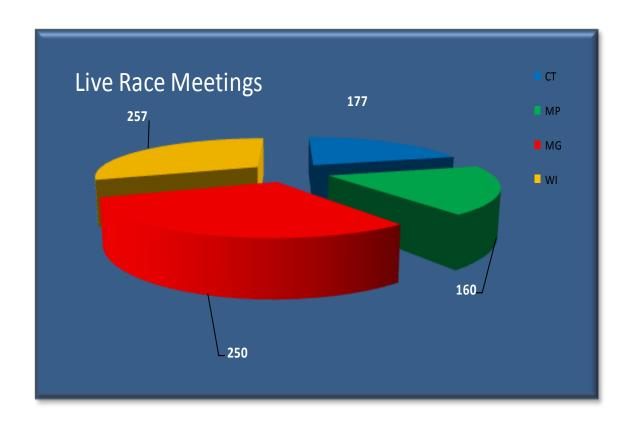
(CT - Charles Town MP - Mountaineer Park MG - Mardi Gras WI - Wheeling Island)



# **Live Race Meetings**

	СТ	MP	MG	WI	All Tracks	Thoroughbreds	Greyhounds
Winter Meet (Jan 1 - Mar 31)	36	20	58	60	174	56	118
Spring Meet (Apr 1 - Jun 30)	48	64	60	65	237	112	125
Summer Meet (Jul 1 - Sep 30)	49	65	66	66	246	114	132
Fall Meet (Oct 1 - Dec 31)	44	11	66	66	187	55	132
All Meets	177	160	250	257	844	337	507

(CT - Charles Town MP - Mountaineer Park MG - Mardi Gras WI - Wheeling Island)



#### **Disbursements**

Special Revenue Fund Disbursement Summary

Disbursements		
Special Revenue Fu	nd Disbursement Summary	
_		
Personal Services		
1	Personal Services (with payroll deductions)	\$2,171,430
4	Annual Increment	17,100
Employee Benefits		0
10	Personnel Division and Public Employees' Insurance	0
11	Social Security Matching	160,070
12	Public Employees' Insurance	195,224
14	Workers' Compensation	9,504
15	Unemployment Compensation	0
16	Pension and Retirement	281,909
160	WV OPEB CONTRIBUTION	74,798
110	Public Employees' Insurance Reserve	21,245
	rubiic Linployees ilisurance Reserve	21,243
Current Expenses	Office Evpons os	
20 21	Office Expenses	23,387
	Printing and Binding	6,521
22	Rental Expense	46,104
24	Telecommunications	3,899
25	Contractual and Professional	380,493
26	Travel	33,931
27	Computer Services	39,538
29	Vehicle Rental	0
30	Rentals (machine and misc.)	3,194
31	Association Dues and Professional Memberships	12,454
32	Fire, Auto, Bond and Other Insurance	22,400
35	Advertising and Promotional	270
38	Routine Maintenace Contracts/Warranties	3,085
41	Cellular Charges	5,701
42	Hospitality	1,318
43	Educational Training (stipends)	270
44	Energy Exp Mtr Veh/Air.	0
51	Misc	21,649
52	Training and Development	3,068
53	Postal and Freight	11,569
54	Computer Supplies and Equipment	299
56	Attorney Legal Service Payments	10,781
57	Attorney Reimbursable Expense	200
58	Misc Equip Purchases	0
61	Office and Communication Repairs	0
73	Household Equip & Furng	0
81	Payment of Claims	0
96	Other Interest & Penalties	0
164	Supplemental Purse Awards	1,312,153
170	Computer Equipment	0
171	Computer Software	699
TOTAL EXPENSES		\$4,874,263

#### **Monthly Greyhound Distribution Review**

2015	F	unds available for distribution	Points Earned	Inc	dividual Point Value
Jan	\$	271,227.93	3,143.20	\$	86.29
Feb	\$	209,360.92	2,506.60	\$	83.52
Mar	\$	240,580.76	3,261.10	\$	73.77
Apr	\$	236,438.68	3,379.10	\$	69.97
May	\$	231,958.63	3,653.80	\$	63.48
Jun	\$	278,551.86	2,501.10	\$	111.37
Jul	\$	299,561.99	3,506.70	\$	85.43
Aug	\$	239,154.66	3,415.20	\$	70.03
Sep	\$	243,095.99	3,313.50	\$	73.37
Oct	\$	273,812.51	3,477.80	\$	78.73
Nov	\$	227,126.09	3,304.70	\$	68.73
Dec	\$	205,324.01	3,180.30	\$	64.56
Total	\$	2,956,194.03	\$ 38,643.10	\$	76.50

Greyhound racing has been a West Virginia tradition for many years. For decades, tourists and locals alike have shared in the excitement of live greyhound racing at Mardi Gras Casino & Resort & Wheeling Island Racetrack and Casino, immersing themselves in the thrill of watching these magnificent creatures compete on the track.

After a few years in the spotlight, the greyhounds become eligible for adoption. The Racing Commission proudly offers assistance for adopting WV whelped greyhounds. We will reimburse the veterinarian up to \$150 towards the cost of spaying/neutering a WV whelped greyhound for adoption placement.

In Fiscal Year 2015, the Racing Commission processed payments for over 600 adoptions. Since the program's inception in 2011, the Racing Commission has processed payments for over 2,000 adoptions of retired greyhounds



#### **Tracks - Summary**

		CT		MP	TS	WI	Total	Th	oroughbreds	G	reyhounds
1 Runner Handle	Ç	162,161,946	\$ :	158,378,157	\$ 31,563,125	\$ 49,499,815	\$ 401,603,043	\$	320,540,103	\$	81,062,940
2 Runner Handle	Ç	8,531,988	\$	2,814,926	\$ 2,146,701	\$ 4,602,519	\$ 18,096,134	\$	11,346,914	\$	6,749,220
3 Runner Handle	Ç	9,496,242	\$	3,249,250	\$ 3,914,947	\$ 5,401,524	\$ 22,061,963	\$	12,745,492	\$	9,316,471
4 Runner Handle	Ç	1,652,403	\$	517,682	\$ 2,798,160	\$ 4,426,366	\$ 9,394,611	\$	2,170,085	\$	7,224,526
5 Runner Handle	\$	308,302	\$	56,702	\$ 186,833	\$ 107,800	\$ 659,637	\$	365,004	\$	294,633
6 Runner Handle	Ç	6,525	\$	35,287	\$ 39,140	\$ 59,279	\$ 140,231	\$	41,812	\$	98,419
Total Handle	Ş	182,157,406	\$ :	165,052,004	\$ 40,648,906	\$ 64,097,303	\$ 451,955,619	\$	347,209,410	\$	104,746,209
Commissions	Ş	5,891,700	\$	1,911,301	\$ 2,338,679	\$ 3,717,931	\$ 13,859,611	\$	7,803,001	\$	6,056,610
Signal Transmission Fee	Ş	5,750,225	\$	5,527,086	\$ 822,244	\$ 1,681,251	\$ 13,780,806	\$	11,277,311	\$	2,503,495
State Share	ţ	431,270	\$	345,350	\$ 371,953	\$ 612,571	\$ 1,761,144	\$	776,620	\$	984,524
County	Ç	62,710	\$	3,567	\$ 5,164	\$ 12,117	\$ 83,558	\$	66,277	\$	17,281
City			\$	-	\$ 10,678	\$ 31,882	\$ 42,560	\$	-	\$	42,560
Pension	Ş	107,715	\$	71,238	\$ 35,611	\$ 34,503	\$ 249,067	\$	178,953	\$	70,114
Tote	Ş	24,111	\$	9,122	\$ -	\$ 9,338	\$ 42,571	\$	33,233	\$	9,338
Transmission	Ş	361,077	\$	502,563	\$ 143,232	\$ 593,928	\$ 1,600,800	\$	863,640	\$	737,160
Host Track	Ş	922,140	\$	288,470	\$ 351,423	\$ 410,359	\$ 1,972,392	\$	1,210,610	\$	761,782
WVDF	Ç	691,566	\$	-	\$ 25,472	\$ 46,031	\$ 763,069	\$	691,566	\$	71,503
Capital			\$	-	\$ 24,540	\$ 105,339	\$ 129,879	\$	-	\$	129,879
Advertisement			\$	-	\$ 4,908	\$ 21,068	\$ 25,976	\$	-	\$	25,976
Purse	Ç	4,456,223	\$	3,109,040	\$ 294,878	\$ 536,918	\$ 8,397,059	\$	7,565,263	\$	831,796
Association	Ş	4,456,221	\$	3,109,037	\$ 1,893,063	\$ 2,985,127	\$ 12,443,448	\$	7,565,258	\$	4,878,190
Occupational Licenses	Ş	151,430	\$	50,126	\$ 37,365	\$ 32,450	\$ 271,371	\$	201,556	\$	69,815
Fines	Ç	33,250	\$	9,115	\$ 1,000	\$ 1,425	\$ 44,790	\$	42,365	\$	2,425
Daily License Tax	Ş			40,000	\$	38,550	160,300	\$	84,250		76,050
Check Due	Ş	475,520	\$	385,350	\$ 409,453	\$ 651,121	\$ 1,921,444	\$	860,870	\$	1,060,574
Breakage	Ş	120,622	\$	38,817	\$ 33,435	\$ 22,115	\$ 214,989	\$	159,439	\$	55,550
Race Days		177		160	250	257	844		337		507

# Moreno

# Winner of the 2015 Charles Town Classic

Ridden by: Cornelio Lekasquez



**Charitable Annuity**Winner of the 2015 West Virginia
Breeders Classic

Ridden by: Antonio Lopez



#### James W. Casey

Taylor Mountain Farm is located In Charles Town, West Virginia and was founded by the late Mrs.

Eleanor M. Casey and husband Mr. James W. Casey. The farm was named after Taylor Mountain where Mr. Casey completed his final training exercise in the army while stationed at Fort Dix. Their training career began with the purchase of their first race horse, Royal Sketch in 1963. Royal Sketch, by Trojan Monarch became their first winner in 1964.

She had a total of 14 wins, 6 seconds and 3 thirds out of 51 starts in her career. Through the years the Casey family has become one of the most successful racing families at Charles Town Races.

Mr. and Mrs. Casey have owned and trained over 14 stakes winners. The gelding Taylor Mountain, by Dancing Czar was 1989 winner of the Jim

Beam Breeders Classic and 1990 winner of the Kamora Breeders Classic. They also were winners of the 1998 West Virginia Breeders Classic with Step Out Dancing, by Dancing Czar to name a few.



#### **Jeff Runco**

In 2015, Charles Town trainer Jeff Runco, finished in the top 20 among North American trainers for wins for the fourth straight year. Runco is currently one of 9 trainers in the history of North American thoroughbred racing with 3,500 wins, a winning percentage of 20% or higher and purses earned of more than \$40 million.

#### **Charles Town Races - Summary**

**Charles Town Races - Summary** 

СТ	Live	Live Export	Simulcast	In-State Simulcast	Total
1 Runner Handle	3,221,610	153,175,155	5,619,031	146,150	162,161,946
2 Runner Handle	2,447,914	-	5,911,376	172,698	8,531,988
3 Runner Handle	2,868,655	-	6,375,149	252,438	9,496,242
4 Runner Handle			1,507,110	145,293	1,652,403
5 Runner Handle			307,578	724	308,302
6 Runner Handle			6,525		6,525
Total Handle	8,538,179	153,175,155	19,726,769	717,303	182,157,406
Commissions	1,647,662		4,100,531	143,507	5,891,700
Signal Transmission Fee		5,750,225			5,750,225
State Share	177,000		247,835	6,435	431,270
County	58,538		4,100	72	62,710
City					
Pension		57,501	49,317	897	107,715
Tote			23,214	897	24,111
Transmission		222,183	131,568	7,326	361,077
Host Track			905,323	16,817	922,140
WVDF	170,765	331,267	182,426	7,108	691,566
Capital					
Advertisement					
Purse	645,680	2,480,191	1,278,374	51,978	4,456,223
Association	645,679	2,480,191	1,278,374	51,977	4,456,221
Occupational Licenses	151,430				151,430
Fines	33,250				33,250
Daily License Tax	44,250				44,250
Check Due	221,250		247,835	6,435	475,520
Breakage	37,773		80,546	2,303	120,622
Race Days	177				177

In 2015, Charles Town Races set a new track record for all sources handle per race, with \$111,664 bet per race over the course of the year!

#### **Charles Town Races - Live**

СТ	March	June	September	December	Total
1 Runner Handle	512,252.00	1,018,565.00	1,006,969.00	683,824.00	3,221,610
2 Runner Handle	423,156.00	753,918.00	702,027.00	568,813.00	2,447,914
3 Runner Handle	544,888.00	860,483.00	765,853.00	697,431.00	2,868,655
4 Runner Handle					-
5 Runner Handle					-
6 Runner Handle					-
Total Handle	1,480,296.00	2,632,966.00	2,474,849.00	1,950,068.00	8,538,179 -
Commissions	288,639.00	507,648.00	473,417.00	377,958.00	1,647,662
Signal Transmission Fee					-
State Share	36,000.00	48,000.00	49,000.00	44,000.00	177,000
County	1,480.00	2,633.00	52,475.00	1,950.00	58,538
City					-
Pension					-
Tote					-
Transmission					-
Host Track					-
WVDF	29,607.00	52,659.00	49,497.00	39,002.00	170,765
Capital					-
Advertisement					-
Purse	110,776.00	202,178.00	186,223.00	146,503.00	645,680
Association	110,776.00	202,178.00	186,222.00	146,503.00	645,679
Occupational Licenses	33,660.00	43,940.00	40,600.00	33,230.00	151,430
Fines	6,650.00	7,650.00	12,800.00	6,150.00	33,250
Daily License Tax	9,000.00	12,000.00	12,250.00	11,000.00	44,250
Check Due	45,000.00	60,000.00	61,250.00	55,000.00	221,250
Breakage	7,416.00	10,984.00	12,054.00	7,319.00	37,773
Race Days	36	48	49	44	- 177

For the first time ever, the world's top rated horses as per the Longienes World's Best Racehorse rankings appeared in West Virginia as Shared Belief shipped east to contest the 2015 Charles Town Classic

# **Charles Town Races - Live Export**

СТ	March	June	September	December	Total
1 Runner Handle	33,795,569.00	46,011,326.00	35,190,860.00	38,177,400.00	153,175,155
2 Runner Handle	33,733,363.66	10,011,020.00	33,130,000.00	30,177,100.00	-
3 Runner Handle					
4 Runner Handle					
5 Runner Handle					
6 Runner Handle					
Total Handle	33,795,569.00	46,011,326.00	35,190,860.00	38,177,400.00	153,175,155
Commissions					-
Signal Transmission Fee	1,257,639.00	1,755,793.00	1,325,443.00	1,411,350.00	5,750,225
State Share					-
County					-
City					-
Pension	12,576.00	17,558.00	13,254.00	14,113.00	57,501
Tote				78,892.00	78,892
Transmission	53,280.00	81,046.00	87,857.00		222,183
Host Track					-
WVDF	94,323.00	31,685.00	99,408.00	105,851.00	331,267
Capital					-
Advertisement					-
Purse	548,730.00	762,752.00	562,462.00	606,247.00	2,480,191
Association	548,730.00	762,752.00	562,462.00	606,247.00	2,480,191
Occupational Licenses					
Fines					-
Daily License Tax					-
Check Due					-
Breakage					-
	The 2015 Charles To	own Classic pro	param set a sino	ale card	-
Race Days	wagering record for		\$4,847, 106 be		

# **Charles Town Races - Simulcast**

СТ	March	June	September	December	Total
1 Runner Handle	890,965.00	1,879,566.00	1,503,605.00	1,344,895.00	5,619,031
2 Runner Handle	1,066,063.00	1,834,836.00	1,590,297.00	1,420,180.00	5,911,376
3 Runner Handle	1,278,721.00	1,954,239.00	1,591,580.00	1,550,609.00	6,375,149
4 Runner Handle	168,046.00	470,423.00	456,440.00	412,201.00	1,507,110
5 Runner Handle	31,561.00	98,150.00	89,466.00	88,401.00	307,578
6 Runner Handle		2,606.00	530.00	3,389.00	6,525
Total Handle	3,435,356.00	6,239,820.00	5,231,918.00	4,819,675.00	19,726,769
					-
Commissions	726,820.00	1,290,966.00	1,084,307.00	998,438.00	4,100,531
Signal Transmission Fee					-
Chata Chava	F4 C47 00	72 (72 00	C2 020 00	F0 F77 00	- 247.025
State Share	51,647.00	72,673.00	63,938.00	59,577.00	247,835
County	727.00	1,291.00	1,084.00	998.00	4,100
City	0 500 00	15 000 00	12,000,00	12.040.00	40 217
Pension	8,588.00	15,600.00	13,080.00	12,049.00	49,317
Tote	3,977.00	7,413.00	6,171.00	5,653.00	23,214
Transmission	24,507.00	38,279.00	35,648.00	33,134.00	131,568
Host Track	121,357.00	329,238.00	231,383.00	223,345.00	905,323
WVDF	34,619.00	54,962.00	48,667.00	44,178.00	182,426
Capital					-
Advertisement	240,000,00	205 755 00	242.460.00	200 752 00	4 270 274
Purse	240,699.00	385,755.00	342,168.00	309,752.00	1,278,374
Association	240,699.00	385,755.00	342,168.00	309,752.00	1,278,374
Occupational Licenses					-
Fines					-
Daily License Tax					-
Check Due	51,647.00	72,673.00	63,938.00	59,577.00	247,835
	40.010.00	00.101.00	04.0=0.00	40	-
Breakage	13,643.00	26,491.00	21,276.00	19,136.00	80,546
Race Days					
In 2015, Char	les Town Races simulcast marke	=	-	_	

## **Charles Town Races - In-State Simulcast**

ст	March	June	September	December	Total
1 Runner Handle	25,838.00	43,687.00	55,608.00	21,017.00	146,150
2 Runner Handle	30,404.00	51,499.00	63,038.00	27,757.00	172,698
3 Runner Handle	40,339.00	63,302.00	89,500.00	59,297.00	252,438
4 Runner Handle	41,520.00	31,458.00	35,834.00	36,481.00	145,293
5 Runner Handle	138.00	124.00	102.00	360.00	724
6 Runner Handle					-
Total Handle	138,239.00	190,070.00	244,082.00	144,912.00	717,303
					-
Commissions	28,267.00	37,780.00	48,005.00	29,455.00	143,507
Signal Transmission Fee					-
					-
State Share	1,403.00	1,379.00	1,612.00	2,041.00	6,435
County	14.00	19.00	24.00	15.00	72
City					-
Pension	173.00	238.00	305.00	181.00	897
Tote	173.00	238.00	305.00	181.00	897
Transmission	1,430.00	1,921.00	2,296.00	1,679.00	7,326
Host Track	3,094.00	4,714.00	5,955.00	3,054.00	16,817
WVDF	1,414.00	1,855.00	2,367.00	1,472.00	7,108
Capital					-
Advertisement					-
Purse	10,283.00	13,708.00	17,571.00	10,416.00	51,978
Association	10,283.00	13,708.00	17,570.00	10,416.00	51,977
Occupational Licenses					-
Fines					-
Daily License Tax					-
Check Due	1,403.00	1,379.00	1,612.00	2,041.00	6,435
Breakage	446.00	677.00	777.00	403.00	2,303
					-
Race Days					- 21

#### **Grade II 2015 West Virginia Derby**

Total Handle: \$3,094,420 up 5.79% from 2014 WV Derby Attendance for the day" 15,492



The WV Division of Culture and History State Historic and Preservation Office listed Waterford Park and Nathan Hellings Apple Barn on the National Park Services National Register of Historic Places on December 12, 2002.



#### DeShawn Parker Ranked 9th by wins for 2015

#### at Mountaineer Park:

Starts...... 428 Wins....... 127 Seconds... 82 Thirds,,,,, 68

Winnings... \$1,304,787

# **Mountaineer Park - Summary**

MP	Live	Live Export	Simulcast	In-State Simulcast	Total
			. =00.040		
1 Runner Handle	872,911	155,854,909	1,509,619	140,718	158,378,157
2 Runner Handle	622,009		1,887,468	305,449	2,814,926
3 Runner Handle	734,697		2,079,143	435,410	3,249,250
4 Runner Handle			247,008	270,674	517,682
5 Runner Handle			48,077	8,625	56,702
6 Runner Handle			35,287		35,287
Total Handle	2,229,617	155,854,909	5,806,602	1,160,876	165,052,004
Commissions	452,439		1,223,217	235,645	1,911,301
Signal Transmission Fee		5,527,086			5,527,086
State Share	160,000		167,505	17,845	345,350
County	2,228		1,222	117	3,567
City					
Pension		55,270	14,517	1,451	71,238
Tote		,	7,480	1,642	9,122
Transmission		326,849	162,315	13,399	502,563
Host Track			263,174	25,296	288,470
WVDF					
Capital					
Advertisement					
Purse	145,106	2,572,484	303,502	87,948	3,109,040
Association	145,105	2,572,483	303,502	87,947	3,109,037
Occupational Licenses	50,126				50,126
Fines	9,115				9,115
Daily License Tax	40,000				40,000
Check Due	200,000		167,505	17,845	385,350
Breakage	12,223		24,110	2,484	38,817
Race Days	160				160

# Mountaineer Park - Live

MP	March	June	September	December	Total
1 Runner Handle	78,211.00	313,446.00	432,723.00	48,531.00	872,911
2 Runner Handle	53,290.00	230,990.00	303,840.00	33,889.00	622,009
3 Runner Handle	63,381.00	274,748.00	353,754.00	42,814.00	734,697
4 Runner Handle					-
5 Runner Handle					-
6 Runner Handle					-
Total Handle	194,882.00	819,184.00	1,090,317.00	125,234.00	2,229,617
					-
Commissions	39,462.00	166,647.00	220,815.00	25,515.00	452,439
Commissions	33, 102.00	100,017.00	220,013.00	23,313.00	132, 133
Signal Transmission Fee					-
					-
State Share	20,000.00	64,000.00	65,000.00	11,000.00	160,000
County	194.00	819.00	1,090.00	125.00	2,228
City					-
Pension					-
Tote					-
Transmission					-
Host Track					-
WVDF					-
Capital					-
Advertisement					-
Purse	9,634.00	50,914.00	77,363.00	7,195.00	145,106
Association	9,634.00	50,914.00	77,362.00	7,195.00	145,105
7133061411011	3,034.00	30,314.00	77,302.00	7,133.00	143,103
Occupational Licenses	4,696.00	18,112.00	24,828.00	2,490.00	50,126
Fines	100.00	2,250.00	4,965.00	1,800.00	9,115
Daily License Tax	5,000.00	16,000.00	16,250.00	2,750.00	40,000
Check Due	25,000.00	80,000.00	81,250.00	13,750.00	200,000
	,,,,,,,,,,,,,,,,,,,,,,,,,,,,,,,,,,,,,,,	23,222	, , , , ,	3, 33 33	-
Breakage	1,520.00	5,238.00	4,624.00	841.00	12,223
					-
Race Days	20	64	65	11	160

# **Mountaineer Park - Live Export**

MP	March	June	September	December	Total
1 Runner Handle	17,019,334.00	64,941,338.00	63,785,788.00	10,108,449.00	155,854,909
2 Runner Handle					-
3 Runner Handle					-
4 Runner Handle					-
5 Runner Handle					-
6 Runner Handle					-
Total Handle	17,019,334.00	64,941,338.00	63,785,788.00	10,108,449.00	155,854,909
Commissions					-
Signal Transmission Fee	663,229.00	2,234,099.00	2,233,979.00	395,779.00	5,527,086
State Share					-
County					-
City					-
Pension	6,632.00	22,341.00	22,340.00	3,957.00	55,270
Tote					-
Transmission	39,631.00	129,549.00	132,195.00	25,474.00	326,849
Host Track					-
WVDF					-
Capital					-
Advertisement					-
Purse	308,483.00	1,041,105.00	1,039,722.00	183,174.00	2,572,484
Association	308,483.00	1,041,104.00	1,039,722.00	183,174.00	2,572,483
Occupational Licenses					
Fines					-
Daily License Tax					-
Check Due					-
Breakage					

## **Mountaineer Park - Simulcast**

MP	March	June	September	December	Total
1 Runner Handle	401,681.00	520,298.00	332,646.00	254,994.00	1,509,619
2 Runner Handle	507,079.00	588,630.00	428,529.00	363,230.00	1,887,468
3 Runner Handle	561,262.00	671,449.00	477,119.00	369,313.00	2,079,143
4 Runner Handle	106,054.00	52,017.00	52,431.00	36,506.00	247,008
5 Runner Handle	18,087.00	14,854.00	7,837.00	7,299.00	48,077
6 Runner Handle	9,793.00	9,075.00	7,853.00	8,566.00	35,287
Total Handle	1,603,956.00	1,856,323.00	1,306,415.00	1,039,908.00	5,806,602
					-
Commissions	340,467.00	388,300.00	276,091.00	218,359.00	1,223,217
					-
Signal Transmission Fee					-
State Share	41,523.00	43,191.00	41,916.00	40,875.00	167,505
	340.00	388.00	276.00	218.00	•
County	340.00	300.00	270.00	210.00	1,222
City Pension	4.010.00	4 641 00	2 266 00	2 600 00	1/1 517
	4,010.00	4,641.00	3,266.00	2,600.00	14,517
Transmission	2,050.00	2,435.00	1,611.00	1,384.00	7,480
Transmission	46,721.00	41,018.00	40,863.00	33,713.00	162,315
Host Track	64,821.00	95,767.00	55,875.00	46,711.00	263,174
WVDF					-
Capital					-
Advertisement	00 501 00	100 420 00	CC 142 00	46 420 00	202 502
Purse	90,501.00	100,430.00	66,142.00	46,429.00	303,502
Association	90,501.00	100,430.00	66,142.00	46,429.00	303,502
Occupational Licenses					-
Fines					-
Daily License Tax					-
Check Due	41,523.00	43,191.00	41,916.00	40,875.00	167,505
OHOUR DUID	,0_0.00	.0,232.00	. 1,5 10.00	10,070.00	-
Breakage	6,863.00	7,997.00	5,205.00	4,045.00	24,110
					-
Race Days					-

## **Mountaineer Park - In-State Simulcast**

MP	March	June	September	December	Total	
1 Runner Handle	34,514.00	42,658.00	33,509.00	30,037.00	140,718	
2 Runner Handle	71,562.00	84,947.00	80,600.00	68,340.00	305,449	
3 Runner Handle	106,729.00	119,850.00	107,384.00	101,447.00	435,410	
4 Runner Handle	81,433.00	69,629.00	61,020.00	58,592.00	270,674	
5 Runner Handle	1,347.00	3,347.00	2,109.00	1,822.00	8,625	
6 Runner Handle					-	
Total Handle	295,585.00	320,431.00	284,622.00	260,238.00	1,160,876	
Commissions	60,542.00	64,750.00	57,480.00	52,873.00	235,645	
Signal Transmission Fee					-	
					-	
State Share	3,777.00	4,559.00	4,484.00	5,025.00	17,845	
County	30.00	32.00	29.00	26.00	117	
City					-	
Pension	369.00	401.00	356.00	325.00	1,451	
Tote	418.00	452.00	403.00	369.00	1,642	
Transmission	4,182.00	2,954.00	2,913.00	3,350.00	13,399	
Host Track	6,420.00	7,054.00	6,164.00	5,658.00	25,296	
WVDF					-	
Capital					-	
Advertisement					-	
Purse	22,673.00	24,649.00	21,566.00	19,060.00	87,948	
Association	22,673.00	24,649.00	21,565.00	19,060.00	87,947	
Occupational Licenses					-	
Fines					-	
Daily License Tax					-	
Check Due	3,777.00	4,559.00	4,484.00	5,025.00	17,845 -	
Breakage	658.00	712.00	601.00	513.00	2,484	
Race Days					-	





# Mardi Gras - Summary

Live	Live Export	Simulcast	In-State Simulcast	Total
645,601	29,435,186	1,418,039	64,299	31,563,125
538,755	-	1,489,140	118,806	2,146,701
1,491,944	-	2,250,319	172,684	3,914,947
866,229	-	1,776,728	155,203	2,798,160
16,854	-	166,470	3,509	186,833
		39,140		39,140
3,559,383	29,435,186	7,139,836	514,501	40,648,906
678,337		1,553,130	107,212	2,338,679
	822,244			822,244
131,697		231,750	8,506	371,953
3,559		1,553	52	5,164
10,678				10,678
8,899	8,222	17,848	642	35,611
	143,232			143,232
		337,668	13,755	351,423
10,678		14,280	514	25,472
24,540				24,540
4,908				4,908
133,477	-	150,217	11,184	294,878
349,901	670,789	799,814	72,559	1,893,063
37,365				37,365
1,000				1,000
37,500				37,500
169,197		231,750	8,506	409,453
11,026		21,384	1,025	33,435
250				250
	645,601 538,755 1,491,944 866,229 16,854 3,559,383 678,337 131,697 3,559 10,678 8,899 10,678 24,540 4,908 133,477 349,901 37,365 1,000 37,500 169,197 11,026	645,601 29,435,186 538,755 - 1,491,944 - 866,229 - 16,854 - 3,559,383 29,435,186 678,337 822,244 131,697 3,559 10,678 8,899 8,222 143,232 143,	645,601 29,435,186 1,418,039 538,755 - 1,489,140 1,491,944 - 2,250,319 866,229 - 1,776,728 16,854 - 166,470 39,140 3,559,383 29,435,186 7,139,836 678,337 1,553,130  822,244  131,697 231,750 3,559 1,553 10,678 8,899 8,222 17,848  143,232  143,232  337,668 10,678 14,280 24,540 4,908 133,477 - 150,217 349,901 670,789 799,814  37,365 1,000 37,500 169,197 231,750	645,601 29,435,186 1,418,039 64,299 538,755 - 1,489,140 118,806 1,491,944 - 2,250,319 172,684 866,229 - 1,776,728 155,203 16,854 - 166,470 3,509 39,140 3,559,383 29,435,186 7,139,836 514,501  678,337 1,553,130 107,212  822,244   131,697 231,750 8,506 3,559 1,553 52 10,678 8,899 8,222 17,848 642  143,232 337,668 13,755 10,678 14,280 514 24,540 4,908 133,477 - 150,217 11,184 349,901 670,789 799,814 72,559  37,365 1,000 37,500 169,197 231,750 8,506

## Mardi Gras - Live

March	June	September	December	Total
129,490.00	178,643.00	209,121.00	128,347.00	645,601
110,750.00	142,197.00	159,733.00	126,075.00	538,755
301,346.00	359,763.00	447,200.00	383,635.00	1,491,944
162,616.00	190,775.00	273,518.00	239,320.00	866,229
2,948.00	4,709.00	5,967.00	3,230.00	16,854
				-
707,150.00	876,087.00	1,095,539.00	880,607.00	3,559,383
				-
134,379.00	164,006.00	207,800.00	172,152.00	678,337
	·	,		-
				-
				-
26,165.00	32,415.00	40,535.00	32,582.00	131,697
706.00	876.00	1,096.00	881.00	3,559
2,121.00	2,628.00	3,287.00	2,642.00	10,678
1,768.00	2,190.00	2,739.00	2,202.00	8,899
				-
				-
				-
2,121.00	2,628.00	3,287.00	2,642.00	10,678
4,779.00	5,301.00	7,307.00	7,153.00	24,540
956.00	1,060.00	1,461.00	1,431.00	4,908
26,518.00	32,853.00	41,083.00	33,023.00	133,477
69.245.00	84.053.00	107.007.00	89.596.00	349,901
33,213.60	2.,000.00	201,001100	23,230.00	-
5,760.00	11,145.00	10,255.00	10,205.00	37,365
900.00	-	50.00	50.00	1,000
8,700.00	9,000.00	9,900.00	9,900.00	37,500
34,865.00	41,415.00	50,435.00	42,482.00	169,197
				-
2,264.00	2,936.00	3,466.00	2,360.00	11,026
				-
58	60	66	66	250
	129,490.00 110,750.00 301,346.00 162,616.00 2,948.00 707,150.00 134,379.00 26,165.00 706.00 2,121.00 1,768.00 2,121.00 4,779.00 956.00 26,518.00 69,245.00 5,760.00 900.00 8,700.00 34,865.00	129,490.00 178,643.00 110,750.00 142,197.00 301,346.00 359,763.00 162,616.00 190,775.00 2,948.00 4,709.00  707,150.00 876,087.00  134,379.00 164,006.00  26,121.00 2,628.00 1,768.00 2,190.00  2,121.00 2,628.00 4,779.00 5,301.00 956.00 1,060.00 26,518.00 32,853.00  69,245.00 84,053.00  5,760.00 11,145.00 900.00 8,700.00 9,000.00 34,865.00 41,415.00  2,264.00 2,936.00	129,490.00	129,490.00       178,643.00       209,121.00       128,347.00         110,750.00       142,197.00       159,733.00       126,075.00         301,346.00       359,763.00       447,200.00       383,635.00         162,616.00       190,775.00       273,518.00       239,320.00         2,948.00       4,709.00       5,967.00       3,230.00         707,150.00       876,087.00       1,095,539.00       880,607.00         134,379.00       164,006.00       207,800.00       172,152.00         26,165.00       32,415.00       40,535.00       32,582.00         706.00       876.00       1,096.00       881.00         2,121.00       2,628.00       3,287.00       2,642.00         1,768.00       2,190.00       2,739.00       2,642.00         4,779.00       5,301.00       7,307.00       7,153.00         956.00       1,060.00       1,461.00       1,431.00         26,518.00       32,853.00       41,083.00       33,023.00         69,245.00       84,053.00       107,007.00       89,596.00         5,760.00       11,145.00       10,255.00       10,205.00         900.00       -       50.00       50.00         8,700.00

## Mardi Gras - Live Export

2 Runner Handle 3 Runner Handle 4 Runner Handle 5 Runner Handle 6 Runner Handle Total Handle 6,714,626.00 7,624,014.00 7,582,446.00 7,514,100.00 29,433  Commissions  Signal Transmission Fee 188,359.00 213,479.00 211,166.00 209,240.00 823  State Share County City Pension 1,884.00 2,135.00 2,111.00 2,092.00 Tote Transmission 33,350.00 33,982.00 37,950.00 37,950.00 143  Host Track WVDF Capital Advertisement Purse	MG	March	June	September	December	Total
2 Runner Handle 3 Runner Handle 4 Runner Handle 5 Runner Handle 6 Runner Handle 6 Runner Handle 7 Total Handle 6 Runner Handle 7 Total Handle 7 Transmission Fee 188,359.00 213,479.00 211,166.00 209,240.00 823 824 825 825 826 827 827 828 828 828 829 829 820 820 821 821 821 822 823 824 825 826 827 827 828 828 828 828 829 829 829 829 829 829	1 Dunnar Handla	C 714 C2C 00	7 (24 014 00	7 592 446 00	7 514 100 00	20 425 496
3 Runner Handle 4 Runner Handle 5 Runner Handle 6 Runner Handle Total Handle 6 Anner Handle 6 Anner Handle 7 Anner Handle 7 Anner Handle 7 Anner Handle 7 Anner Handle 8 Anner Hand		6,714,626.00	7,624,014.00	7,582,446.00	7,514,100.00	29,435,186
4 Runner Handle 5 Runner Handle 6 Runner Handle Total Handle Transmission Fee  188,359.00 213,479.00 211,166.00 209,240.00 82.  213,479.00 211,166.00 209,240.00 82.  213,479.00 211,166.00 209,240.00 82.  213,479.00 211,166.00 209,240.00 82.  213,479.00 211,100 20,92.00 31,9						-
5 Runner Handle       6 Runner Handle         Total Handle       6,714,626.00       7,624,014.00       7,582,446.00       7,514,100.00       29,433         Commissions       Signal Transmission Fee       188,359.00       213,479.00       211,166.00       209,240.00       82.         State Share       County       City						-
6 Runner Handle Total Handle Transmission Fee Total Handle Total Handl						-
Total Handle 6,714,626.00 7,624,014.00 7,582,446.00 7,514,100.00 29,433  Commissions  Signal Transmission Fee 188,359.00 213,479.00 211,166.00 209,240.00 823  State Share  County  City  Pension 1,884.00 2,135.00 2,111.00 2,092.00 37,950.00 37,950.00 143  Host Track  WVDF  Capital  Advertisement  Purse  Association 153,125.00 177,362.00 171,104.00 169,198.00 670  Occupational Licenses  Fines  Daily License Tax  Check Due						-
Commissions  Signal Transmission Fee 188,359.00 213,479.00 211,166.00 209,240.00 822  State Share  County  City  Pension 1,884.00 2,135.00 2,111.00 2,092.00 37,950.00 37,950.00 144  Host Track  WVDF  Capital  Advertisement  Purse  Association 153,125.00 177,362.00 171,104.00 169,198.00 670  Occupational Licenses  Fines  Daily License Tax  Check Due  Breakage						-
Signal Transmission Fee         188,359.00         213,479.00         211,166.00         209,240.00         823           State Share         County         City         209,240.00         823           Pension         1,884.00         2,135.00         2,111.00         2,092.00         83           Tote         Transmission         33,350.00         33,982.00         37,950.00         37,950.00         143           Host Track         WVDF         Capital         Advertisement         Advertisement         Purse         44 <td< td=""><td>Total Handle</td><td>6,714,626.00</td><td>7,624,014.00</td><td>7,582,446.00</td><td>7,514,100.00</td><td>29,435,186</td></td<>	Total Handle	6,714,626.00	7,624,014.00	7,582,446.00	7,514,100.00	29,435,186
State Share County City Pension 1,884.00 2,135.00 2,111.00 2,092.00 37 Tote Transmission 33,350.00 33,982.00 37,950.00 37,950.00 143 Host Track WVDF Capital Advertisement Purse Association 153,125.00 177,362.00 171,104.00 169,198.00 670 Occupational Licenses Fines Daily License Tax Check Due Breakage	Commissions					-
County City Pension 1,884.00 2,135.00 2,111.00 2,092.00 8 Tote Transmission 33,350.00 33,982.00 37,950.00 37,950.00 149 Host Track WVDF Capital Advertisement Purse Association 153,125.00 177,362.00 171,104.00 169,198.00 670 Occupational Licenses Fines Daily License Tax Check Due  Breakage	Signal Transmission Fee	188,359.00	213,479.00	211,166.00	209,240.00	822,244
County City Pension 1,884.00 2,135.00 2,111.00 2,092.00 8 Tote Transmission 33,350.00 33,982.00 37,950.00 37,950.00 149 Host Track WVDF Capital Advertisement Purse Association 153,125.00 177,362.00 171,104.00 169,198.00 670 Occupational Licenses Fines Daily License Tax Check Due Breakage	State Share					-
City     1,884.00     2,135.00     2,111.00     2,092.00     3       Tote     33,350.00     33,982.00     37,950.00     37,950.00     14       Host Track     WVDF       Capital     Advertisement       Purse     Association     153,125.00     177,362.00     171,104.00     169,198.00     670       Occupational Licenses     Fines       Daily License Tax       Check Due     -     -     -     -       Breakage						_
Pension         1,884.00         2,135.00         2,111.00         2,092.00         8           Tote						_
Tote Transmission 33,350.00 33,982.00 37,950.00 37,950.00 143 Host Track WVDF Capital Advertisement Purse Association 153,125.00 177,362.00 171,104.00 169,198.00 670 Occupational Licenses Fines Daily License Tax Check Due Breakage		1.884.00	2.135.00	2.111.00	2.092.00	8,222
Transmission 33,350.00 33,982.00 37,950.00 37,950.00 143 Host Track WVDF Capital Advertisement Purse Association 153,125.00 177,362.00 171,104.00 169,198.00 670 Occupational Licenses Fines Daily License Tax Check Due Breakage		2,0000				-
Host Track WVDF Capital Advertisement Purse Association 153,125.00 177,362.00 171,104.00 169,198.00 670 Occupational Licenses Fines Daily License Tax Check Due Breakage		33.350.00	33.982.00	37.950.00	37.950.00	143,232
WVDF         Capital           Advertisement         Purse           Association         153,125.00         177,362.00         171,104.00         169,198.00         670           Occupational Licenses         Fines         Daily License Tax         ————————————————————————————————————		55,555.55	33,33233	0.7,500.00	0.7000.00	- 1.0,202
Capital       Advertisement         Purse       -         Association       153,125.00       177,362.00       171,104.00       169,198.00       670         Occupational Licenses       Fines       Daily License Tax       -						-
Advertisement Purse  Association  153,125.00  177,362.00  171,104.00  169,198.00  670  Occupational Licenses Fines Daily License Tax Check Due   Breakage						-
Purse       153,125.00       177,362.00       171,104.00       169,198.00       670         Occupational Licenses       Fines       Daily License Tax       ————————————————————————————————————	•					-
Occupational Licenses Fines Daily License Tax Check Due Breakage						-
Occupational Licenses Fines Daily License Tax Check Due Breakage	Association	153,125.00	177,362.00	171,104.00	169,198.00	670,789
Fines Daily License Tax Check Due Breakage		·		·	,	-
Daily License Tax Check Due  Breakage	Occupational Licenses					-
Check Due Breakage	Fines					-
Breakage	Daily License Tax					-
	Check Due	-	-	-	-	-
Race Days	Breakage					
	Race Days					

## Mardi Gras - Simulcast

MG	March	June	September	December	Total
1 Runner Handle	234,043.00	632,678.00	287,759.00	263,559.00	1,418,039
2 Runner Handle	320,832.00	452,738.00	374,661.00	340,909.00	1,489,140
3 Runner Handle	529,877.00	683,312.00	501,406.00	535,724.00	2,250,319
4 Runner Handle	360,724.00	497,873.00	475,014.00	443,117.00	1,776,728
5 Runner Handle	48,350.00	34,545.00	44,125.00	39,450.00	166,470
6 Runner Handle	22,678.00	5,928.00	2,009.00	8,525.00	39,140
Total Handle	1,516,504.00	2,307,074.00	1,684,974.00	1,631,284.00	7,139,836
Commissions	338,098.00	491,774.00	368,734.00	354,524.00	1,553,130
Signal Transmission Fee					-
State Share	43,756.00	91,855.00	44,722.00	51,417.00	231,750
County	338.00	491.00	369.00	355.00	1,553
City					-
Pension	3,791.00	5,767.00	4,212.00	4,078.00	17,848
Tote	,	,	,	,	-
Transmission					-
Host Track	68,359.00	124,399.00	72,557.00	72,353.00	337,668
WVDF	3,033.00	4,614.00	3,370.00	3,263.00	14,280
Capital					-
Advertisement					-
Purse	32,018.00	47,937.00	35,304.00	34,958.00	150,217
Association	186,803.00	216,711.00	208,200.00	188,100.00	799,814
Occupational Licenses					-
Fines					-
Daily License Tax					-
Check Due	43,756.00	91,855.00	44,722.00	51,417.00	231,750
Breakage	4,139.00	8,527.00	4,613.00	4,105.00	21,384
Race Days					-

## Mardi Gras - In-State Simulcast

MG	March	June	September	December	Total
1 Runner Handle	10,473.00	18,357.00	19,230.00	16,239.00	64,299
2 Runner Handle	25,117.00	30,542.00	37,721.00	25,426.00	118,806
3 Runner Handle	37,242.00	48,898.00	48,977.00	37,567.00	172,684
4 Runner Handle	36,123.00	45,901.00	42,422.00	30,757.00	155,203
5 Runner Handle	888.00	497.00	1,112.00	1,012.00	3,509
6 Runner Handle					-
Total Handle	109,843.00	144,195.00	149,462.00	111,001.00	514,501
					-
Commissions	22,931.00	30,270.00	31,199.00	22,812.00	107,212
	22,331.00	30,270.00	31,133.00	22,012.00	-
Signal Transmission Fee					-
					-
State Share	1,744.00	2,701.00	2,378.00	1,683.00	8,506
County	11.00	15.00	15.00	11.00	52
City					-
Pension	136.00	180.00	187.00	139.00	642
Tote					-
Transmission					-
Host Track	2,893.00	3,868.00	4,057.00	2,937.00	13,755
WVDF	110.00	144.00	149.00	111.00	514
Capital					-
Advertisement					-
Purse	2,344.00	3,148.00	3,310.00	2,382.00	11,184
Association	15,693.00	20,214.00	21,103.00	15,549.00	72,559
	·	,	,	,	-
Occupational Licenses					-
Fines					-
Daily License Tax					-
Check Due	1,744.00	2,701.00	2,378.00	1,683.00	8,506
					-
Breakage	189.00	333.00	275.00	228.00	1,025
					-
Race Days					-







# Wheeling Island - Summary

WI	Live	Live Export	Simulcast	In-State Simulcast	Total
1 Runner Handle	1,368,688	45,998,775	1,797,442	334,910	49,499,815
2 Runner Handle	3,231,198	-	1,249,216	122,105	4,602,519
3 Runner Handle	3,414,315	-	1,833,678	153,531	5,401,524
4 Runner Handle	2,613,162	-	1,645,855	167,349	4,426,366
5 Runner Handle	-	-	90,430	17,370	107,800
6 Runner Handle			59,279	-	59,279
Total Handle	10,627,363	45,998,775	6,675,900	795,265	64,097,303
Commissions	2,153,615		1,421,703	142,613	3,717,931
Signal Transmission Fee		1,681,251			1,681,251
State Share	409,237		192,437	10,897	612,571
County	10,627		1,422	68	12,117
City	31,882				31,882
Pension		16,819	16,690	994	34,503
Tote			8,344	994	9,338
Transmission		306,715	287,213	-	593,928
Host Track			289,964	120,395	410,359
WVDF	31,883		13,352	796	46,031
Capital	105,339				105,339
Advertisement	21,068				21,068
Purse	398,525	-	125,796	12,597	536,918
Association	1,145,054	1,357,717	486,485	(4,129)	2,985,127
Occupational Licenses	32,450				32,450
Fines	1,425				1,425
Daily License Tax	38,550				38,550
Check Due	447,787		192,437	10,897	651,121
Breakage	13,584		7,055	1,476	22,115
Race Days	257				257

# Wheeling Island - Live

WI	March	June	September	December	Total
1 Runner Handle	309,068.00	383,302.00	375,268.00	301,050.00	1,368,688
2 Runner Handle	735,459.00	830,296.00	890,000.00	775,443.00	3,231,198
3 Runner Handle	798,539.00	908,369.00	862,219.00	845,188.00	3,414,315
4 Runner Handle	643,469.00	653,319.00	665,563.00	650,811.00	2,613,162
5 Runner Handle					-
6 Runner Handle					-
Total Handle	2,486,535.00	2,775,286.00	2,793,050.00	2,572,492.00	10,627,363
					-
Commissions	505,806.00	561,255.00	564,550.00	522,004.00	2,153,615
Signal Transmission Fee					-
					-
State Share	96,059.00	107,257.00	107,174.00	98,747.00	409,237
County	2,487.00	2,775.00	2,793.00	2,572.00	10,627
City	7,460.00	8,326.00	8,379.00	7,717.00	31,882
Pension					-
Tote					-
Transmission					-
Host Track					-
WVDF	7,460.00	8,326.00	8,380.00	7,717.00	31,883
Capital	25,125.00	27,221.00	27,321.00	25,672.00	105,339
Advertisement	5,025.00	5,444.00	5,464.00	5,135.00	21,068
Purse	93,245.00	104,073.00	104,739.00	96,468.00	398,525
Association	268,945.00	297,833.00	300,300.00	277,976.00	1,145,054
Occupational Licenses	2,970.00	9,030.00	10,820.00	9,630.00	32,450
Fines		1,000.00	150.00	275.00	1,425
Daily License Tax	9,000.00	9,750.00	9,900.00	9,900.00	38,550
Check Due	105,059.00	117,007.00	117,074.00	108,647.00	447,787
Breakage	3,265.00	3,274.00	3,788.00	3,257.00	13,584
Race Days	60	65	66	66	- 257
Race Days	60	65	66	66	

# Wheeling Island - Live Export

WI	March	June	September	December	Total
1 Runner Handle	10 550 004 00	12 205 700 00	11 500 153 00	11 555 052 00	45 000 775
2 Runner Handle	10,559,004.00	12,295,766.00	11,588,152.00	11,555,853.00	45,998,775
					-
3 Runner Handle					-
4 Runner Handle					•
5 Runner Handle					-
6 Runner Handle	10 550 004 00	42 205 700 00	14 500 452 00	44 555 052 00	45 000 775
Total Handle	10,559,004.00	12,295,766.00	11,588,152.00	11,555,853.00	45,998,775
Commissions					-
Signal Transmission Fee	377,258.00	451,876.00	424,218.00	427,899.00	1,681,251
State Share					-
County					-
City					-
Pension	3,773.00	4,519.00	4,248.00	4,279.00	16,819
Tote	,	,	,	,	-
Transmission	72,125.00	77,207.00	79,076.00	78,307.00	306,715
Host Track			,		-
WVDF					-
Capital					-
Advertisement					-
Purse					-
Association	301,360.00	370,150.00	340,894.00	345,313.00	1,357,717
Occupational Licenses					-
Fines					-
Daily License Tax					-
Check Due					-
Breakage					
Race Days					

Wheeling Island - Simulcast

<u> Wheeling Island -</u>	· Simuicast				
WI	March	June	September	December	Total
1 Runner Handle	409,432.00	511,386.00	377,365.00	368,594.00	1,666,777
2 Runner Handle	500,066.00	558,894.00	444,838.00	524,121.00	2,027,919
3 Runner Handle	479,342.00	437,128.00	376,460.00	353,567.00	1,646,497
4 Runner Handle	455,601.00	386,116.00	415,822.00	427,991.00	1,685,530
5 Runner Handle	8,858.00	7,414.00	7,313.00	10,036.00	33,621
6 Runner Handle	27,741.00	13,037.00	10,174.00	11,738.00	62,690
Total Handle	1,881,040.00	1,913,975.00	1,631,972.00	1,696,047.00	7,123,034
Commissions	403,326.00	397,505.00	348,641.00	360,618.00	1,510,090
Signal Transmission Fee					-
State Share	42,682.00	59,366.00	42,460.00	42,505.00	187,013
County	403.00	397.00	349.00	361.00	1,510
City					-
Pension	4,703.00	4,785.00	4,080.00	4,240.00	17,808
Tote	2,348.00	2,393.00	2,040.00	2,121.00	8,902
Transmission	71,159.00	71,965.00	71,605.00	70,137.00	284,866
Host Track	76,142.00	88,010.00	69,642.00	65,203.00	298,997
WVDF	3,762.00	3,828.00	3,264.00	3,392.00	14,246
Capital					-
Advertisement					-
Purse	35,851.00	34,821.00	31,392.00	32,088.00	134,152
Association	166,276.00	131,940.00	123,811.00	140,571.00	562,598
Occupational Licenses					-
Fines					-
Daily License Tax					-
Check Due	42,682.00	59,366.00	42,460.00	42,505.00	187,013
Breakage	2,763.00	3,958.00	2,515.00	1,459.00	10,695
Race Days					-

# Wheeling Island - In-State Simulcast

WI	March	June	September	December	Total
1 Runner Handle	56,742.00	98,831.00	92,756.00	86,581.00	334,910
2 Runner Handle	24,977.00	38,145.00	37,093.00	21,890.00	122,105
3 Runner Handle	38,994.00	48,500.00	38,356.00	27,681.00	153,531
4 Runner Handle	36,705.00	50,976.00	37,994.00	41,674.00	167,349
5 Runner Handle	4,280.00	7,477.00	3,676.00	1,937.00	17,370
6 Runner Handle					-
Total Handle	161,698.00	243,929.00	209,875.00	179,763.00	795,265
					-
Commissions	28,526.00	42,635.00	35,429.00	36,023.00	142,613
Signal Transmission Fee					-
					-
State Share	1,788.00	3,353.00	3,130.00	2,626.00	10,897
County	14.00	21.00	18.00	15.00	68
City					-
Pension	202.00	305.00	262.00	225.00	994
Tote	202.00	305.00	262.00	225.00	994
Transmission					-
Host Track	22,930.00	31,276.00	32,854.00	33,335.00	120,395
WVDF	162.00	244.00	210.00	180.00	796
Capital					-
Advertisement					-
Purse	3,248.00	4,748.00	4,355.00	246.00	12,597
Association	(20.00)	2,383.00	(5,663.00)	(829.00)	(4,129)
Occupational Licenses					-
Fines					-
Daily License Tax					-
Check Due	1,788.00	3,353.00	3,130.00	2,626.00	10,897
Breakage	(313.00)	575.00	257.00	957.00	1,476
Race Days					-

## Greenbrier

Greenbrier			
Simulcast Report Summa			
	Total Handle	\$	245,809.00
	Commissions	\$	47,280.00
	0 01		2 2 4 7 2 2
	State Share	\$	2,217.00
	County Tay	\$	47.00
	County Tax	Ş	47.00
	Host Fees	\$	19,403.00
		7	23, 103.00
	A a a a sinti a u Chaus	<u>۲</u>	25 (42 00
	Association Share	\$	25,613.00
	Breakage	\$	1,582.00
	DICAKAGE	Ą	1,302.00

# Total Handle, State Share, and Daily Tax by Year

	Total	State	Daily
Year	Handle	Share	License Tax
2015	\$451,955,619.00	\$1,761,144.00	\$160,300.00
2014	512,663,200	1,868,504	172,950
2013	607,417,280	1,918,860	193,550
2012	612,978,835	2,125,188	196,200
2011	606,066,583	2,104,927	195,700
2010	598,918,745	2,197,637	193,050
2009	629,593,417	2,409,948	197,400
2008	703,918,121	2,675,124	194,600
2007	774,822,568	2,897,257	202,750
2006	776,573,709	3,122,485	199,450
2005	759,747,119	3,048,862	203,450
2004	772,534,329	3,206,901	206,500
2003	748,778,151	3,630,209	206,200
2002	659,017,140	4,013,140	213,700
2001	538,775,820	4,215,525	203,300
2000	332,105,390	4,357,862	198,156
1999	249,051,792	4,658,953	199,300
1998	213,727,897	4,835,931	198,200
1997	180,485,462	4,537,585	189,550
1996	183,795,356	4,760,589	182,900
1995	208,418,902	5,640,226	188,200
1994	223,382,666	6,383,122	189,350
1993	249,931,011	7,454,057	191,750
1992	245,608,602	7,856,798	199,250
1991	265,591,379	8,766,988	206,400
1990	296,053,897	10,147,677	206,250
1989	295,596,157	10,355,104	204,350
1988	316,394,875	13,261,682	214,450
1987	334,185,550	14,687,150	212,800
1986	336,428,514	14,896,141	210,700
1985	294,902,262	12,622,882	192,700

## **West Virginia Racing Commission**

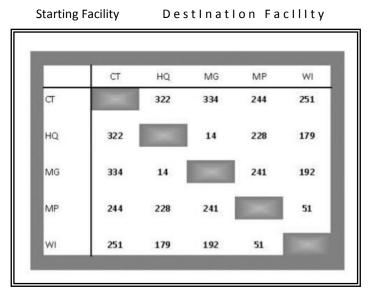
#### **Commissioners**



## Miscellaneous



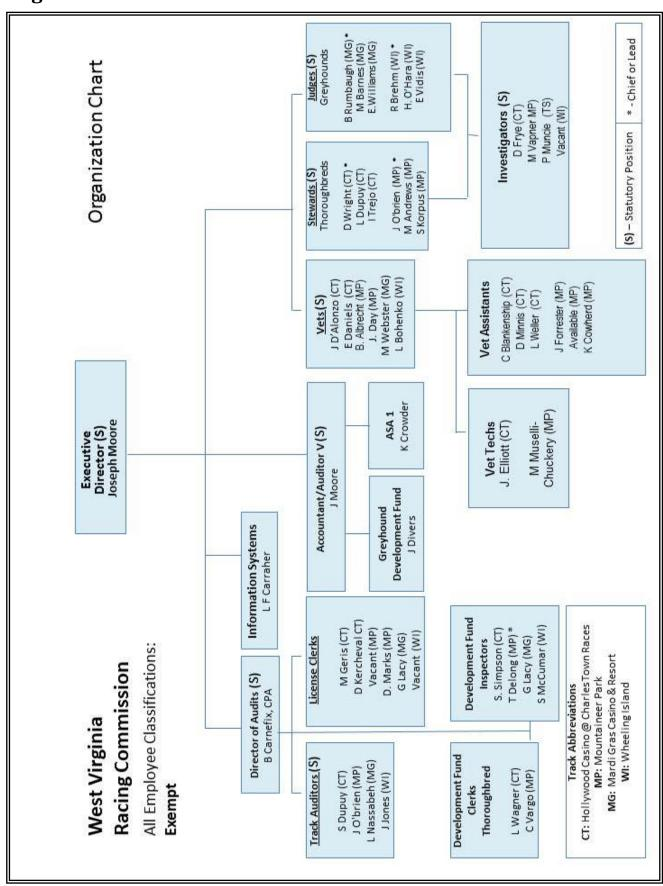
Locate starting track in left column. Mileage to destination track is listed to the right. Example from Mountaineer Park (MP) to Wheeling Island (WI), the mileage is 51 miles.



(**HQ** – 900 Pennsylvania Ave. Suite 533 Charleston WV 25302)

CT - Charles Town MP - Mountaineer Park MG – Mardi Gras WI - Wheeling Island )

### **Organization Chart**



### **Wagering Handles**

#### Thoroughbred Wagering Handles Not Greater Than \$280,000 Per Day

Deductions and distributions on wagers involving one (1) horse (i.e. win, place, show)

			State	County
Percentage of 1st	\$50,000	of day's handle	4.000%	0.100%
Percentage of next	\$50,000	of day's handle	5.000%	0.100%
Percentage of next	\$100,000	of day's handle	6.000%	0.100%
Percentage of next	\$150,000	of day's handle	7.000%	0.100%
Percentage of excess of	\$300,000	of day's handle	8.000%	0.100%
			1 dog	2 dogs
Deductions of wagers invol	lving		16.300%	
Deductions of wagers involving		up to		19.000%

After commissions are deducted as provided by law, they are then combined for distributions with shares as required by law with the remainder of the commissions divided between the Association ar

State received \$1,000.00 for a performance's handle which did not exceed three hundred thousand hundred thousand dollars wagering handle was multiplied by the applicable rate (.4% in January, Febr and June; 1.4% during July through September; .4% in October, November, and December) and added

Additionally, a daily license tax of \$250.00 per performance was paid to the State by the Associatio the total wagering handle in each performance. Breakage - defined as "money left over from mutuel the dime" is divided between the Association and Horsemen's Purses.

### **Wagering Handles**

#### Thoroughbred Wagering Handles Greater Than \$280,000 Per Day

(for any thoroughbred track with an average wagering handle greater than \$280,000 per day dor the preceding calendar year)

Deductions and distributions on wagers involving one (1) horse (i.e. win, place, show)

	JAN-FEB-MAR	APR-MAY-JUN	JUL-AUG-SEP	OCT-NOV-DEC
Horsemen Purses	7.375%	6.875%	6.875%	7.375%
Association	7.375%	6.875%	6.875%	7.375%
State	0.400%	1.400%	1.400%	0.400%
County	0.100%	0.100%	0.100%	0.100%
WVTDF *	2.000%	2.000%	2.000%	2.000%
	17.250%	17.250%	17.250%	17.250%

Deductions and distributions on wagers involving two (2) horses (i.e. daily double, perfecta, exacta, quinella)

	JAN-FEB-MAR	APR-MAY-JUN	JUL-AUG-SEP	OCT-NOV-DEC
Horsemen Purses	8.250%	7.750%	7.750%	8.250%
Association	8.250%	7.750%	7.750%	8.250%
State	0.400%	1.400%	1.400%	0.400%
County	0.100%	0.100%	0.100%	0.100%
WVTDF *	2.000%	2.000%	2.000%	2.000%
	19.000%	19.000%	19.000%	19.000%

Deductions and distributions on wagers involving three (3) horses (i.e. trifecta, superfecta)

	JAN-FEB-MAR	APR-MAY-JUN	JUL-AUG-SEP	OCT-NOV-DEC
Horsemen Purses	11.250%	10.750%	10.750%	11.250%
Association	11.250%	10.750%	10.750%	11.250%
State	0.400%	1.400%	1.400%	0.400%
County	0.100%	0.100%	0.100%	0.100%
WVTDF *	2.000%	2.000%	2.000%	2.000%
	25.000%	25.000%	25.000%	25.000%

Breakage - defined as "money left over from mutuel payoff when made and calculated to the dime" goes, daily, 50% to the Association and 50% to the Horsemen.

Any racing association conducting thoroughbred racing shall pay each day upon which horse races are run a daily license tax of \$250.00 to the State.

<sup>\*</sup> WVTDF - West Virginia Thoroughbred Development Fund. Note: Effective July 1, 1990, the state's share decreased by .3% for the ".3% Capital Improvement Fund".

#### Fiscal Year 2015

#### **Supplemental Information**



- Average sales price of a WV bred weaning in 2015 was \$65,000 (in 2005 it was approximately \$15,000).
- Buck Woodson Jr. was the owner/breeder/trainer of *Onion Juice* who won the first WV Breeders Classics. Mr. Woodson went on to breed and sell the international Grade/Group 1 placed runner *Giovanni Boldini*
- WV bred horses who earned over \$1,000,000 during their careers include:

Soul of the Matter Afternoon Deelites Russell Road

Lucy's Bob Boy Confucius Say Down Town Allen

The Hall of Fame **Jockey Bill Hartack** lodged his first career win at Waterford Park which later became Mountaineer Race Track. While honing his skills at Charles Town Races he went on to win 5 **Kentucky Derbies** 

**John Servis** was the trainer of 2004 **Kentucky Derby** and **Preakness** winner **Smarty Jones** and **Jason Servis** and is currently a leading regional trainer. Both were born and graduated high school in Jefferson County. Their father was a jockey and later a steward at Charles Town Races.

# **Thoroughbred Development Fund 2014 Payouts by Track**

				Payout	
Charles 7	Town			% on	
				Horse	
	Bonus Pool	\$5,299,988.75		Earnings	Payees
	Breeder/Raiser Po	ool @ 60%	\$3,179,993.25		639
	Breeders		\$3,179,993.25	21.89%	
	Raisers		Ş3,173,333.23	21.09/0	
	Owners @ 25%		\$1,324,997.19	8.81%	
	Sire Owners @ 15	%	\$794,998.31	8.64%	
			\$5,299,988.75		
Mounta	ineer Park				
	Bonus Pool	\$1,325,351.74			
	Breeder/Raiser Po	ool @ 60%	\$795,211.04	53.69%	236
	Owners @ 25%		\$331,337.94	22.08%	
	Sire Owners @ 15	%	\$180,478.90	35.00%	
	Sire Cap Carryforv	vard	\$18,323.86		
			\$1,325,351.74		
Roth Tra	ncks	\$6 625 340 49			
Both Tra	ncks	\$6,625,340.49			

### Racing and Simulcast Calendars

#### for 2016

- Hollywood Casino at Charles Town Races
- Mountaineer Casino Racetrack and Resort
- Mardi Gras Casino and Resort
- Wheeling Island Hotel \* Casino \* Racetrack


#### **Hollywood Casino at Charlestown Races**



AT CHARLES TOWN RACES

#### 2016 Live Racing Schedule Subject to Periodic Approval of WV Racing Commission

5:00 PM Post




24 25 26 27 28 29

31

12:45 PM Post

30

Live Days: 12



March							
S	M	T	W	Т	F	S	
		1	2	3	4	5	
6	7	8	9	10	11	12	
13	14	15	16	17	18	19	
20	21	22	23	24	25	26	
27	28	29	30	31			
				Live	Days:	18	

7:05 PM Post

			Apri			
S	М	T	W	T	F	S
					1	2
3	4	5	6	7	8	9
10	11	12	13	14	15	16
17	18	19	20	21	22	23
24	25	26	27	28	29	30
				Live	Days:	14

			May			
S	М	T	W	T	F	S
1	2	3	4	5	6	7
8	9	10	11	12	13	14
15	16	17	18	19	20	21
22	23	24	25	26	27	28
29	30	31				
				Live	Days:	14

			June	;		
S	М	T	W	T	F	S
			1	2	3	4
5	6	7	8	9	10	11
12	13	14	15	16	17	18
19	20	21	22	23	24	25
26	27	28	29	30		
				Live	Days:	18

			July			
S	М	Ţ	W	Т	F	S
					1	2
3	4	5	6	7	8	9
10	11	12	13	14	15	16
17	18	19	20	21	22	23
24	25	26	27	28	29	30
31				Live	Days:	14

		Δ	ugu	st		
s	М	T	W	Т	F	S
	1	2	3	4	5	6
7	8	9	10	11	12	13
14	15	16	17	18	19	20
21	22	23	24	25	26	27
28	29	30	31			
				Live	Days:	12

		Se	otem	ber		
S	М	T	W	Т	F	S
				1	2	3
4	5	6	7	8	9	10
11	12	13	14	15	16	17
18	19	20	21	22	23	24
25	26	27	28	29	30	
			őe.	Live	Days:	18


		0	ctob	er		
S	М	Т	W	Т	F	S
						1
2	3	4	5	6	7	8
9	10	11	12	13	14	15
16	17	18	19	20	21	22
23	24	25	26	27	28	29
30	31		i.	Live	Days:	15

November						
s	М	Т	W	T	F	S
		1	2	3	4	5
6	7	8	9	10	11	12
13	14	15	16	17	18	19
20	21	22	23	24	25	26
27	28	29	30			
				Live	Days:	16

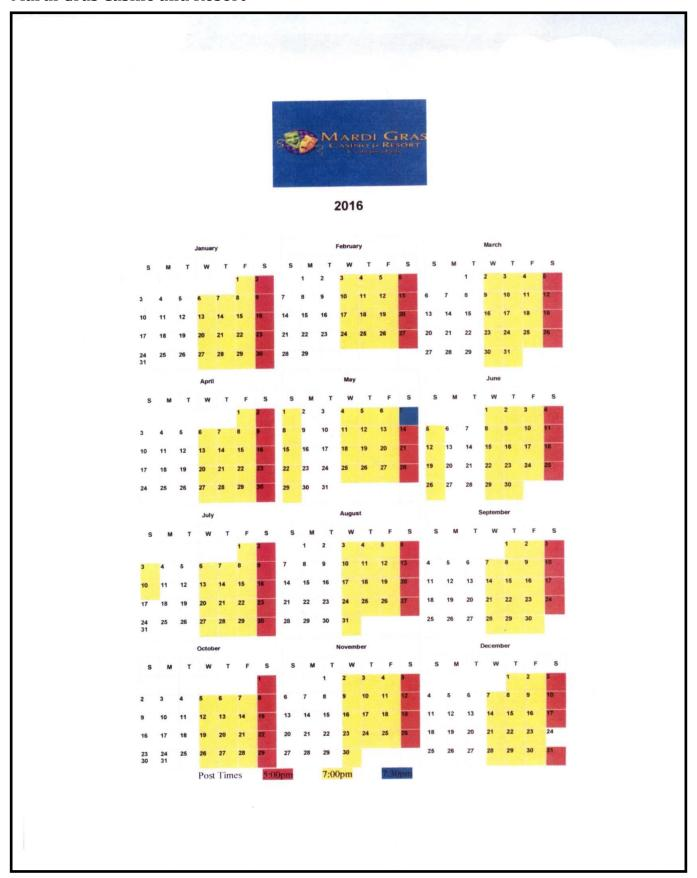
December						
S	М	Т	W	T	F	S
				1	2	3
4	5	6	7	8	9	10
11	12	13	14	15	16	17
18	19	20	21	22	23	24
25	26	27	28	29	30	31
Live Days: 16						

April 23 Charles Town Classic day (13 Races) September 17: Race for the Ribbon day (12 Races) October 8: West Virginia Breeders' Classics XXX

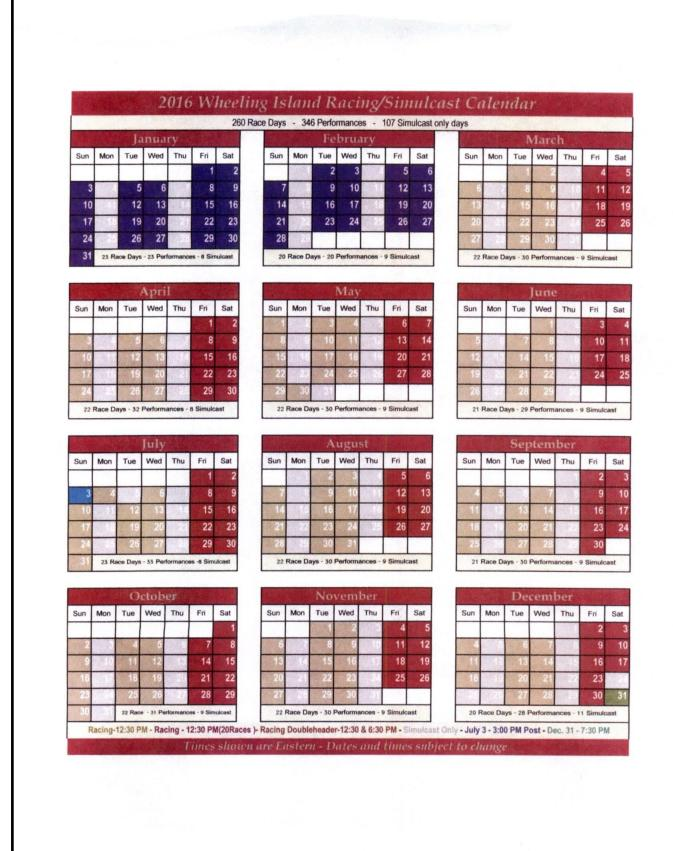
#### **Mountaineer Casino Racetrack and Resort**



### Mardi Gras Casino and Resort



#### Wheeling Island Hotel \* Casino \* Racetrack



## **Occupational Permits Issued 2015**

Thorough breds

Greyhounds

### **Occupational Permits Issued 2015 - Thoroughbreds**

(The following table details all Occupational Permits issued during the calendar year 2015)

OCCUPATIONAL PERMITS ISSUED 2015 - THOROUGHBREDS					
DESCRIPTION	CHARLES TOWN	MOUNTAINEER PARK	THOROUGHBREDS		
ANNOUNCER			0		
APP. JOCKEY			0		
ASSIST STARTER			0		
ASSIST TRAINER	97	68	165		
AUTHORIZED AGENT	309	110	419		
BLACKSMITH / PL	34	33	67		
CHAPLAIN	9	1	10		
CLOCKER / ASST			0		
EQUINE DENTIST	6		6		
EX-RIDER	115	67	182		
FOREMAN	8		8		
GROOM	675	290	965		
HOT WALKER	65		65		
JOCKEY	107	92	199		
APP. JOCKEY	24	6	30		
JOCKEY AGENT	26	21	47		
JOCKEY RM CUST			0		
JOCKEY VALET			0		
NURSE	3				
OUTRIDER			0		
OWNER	1,587	704	2,291		
OWNER/ASSIT TRA	5	6	11		
OWNER/TRAINER	353	301	654		
PONY RIDER	45	44	89		
RACING IDENTIFI			0		
RACING INTER			0		
RACING OFFICAL			0		
STABLE NAME	434	130	564		
TRAINER	302	201	503		
VENDOR			0		
VENDOR HELPER	35		35		
VET ASST	7		7		
VET TECH	2		2		
VETERINARIAN		1	1		
Totals	4,248	2,075	6,320		

## **Occupational Permits Issued 2015 - Greyhounds**

(The following table details all Occupational Permits issued during the calendar year 2015)

OCCUPATIONAL PE	RMITS ISSUED 2	2015 - GREYHO	DUNDS
DESCRIPTION	MARDI GRAS	WHEELING ISLAND	GREYHOUNDS
ADOPTION CENTER	0	7	7
ANNOUNCER	0	3	3
ASST. KEN. MAST	0	0	0
ASST. RAC. SEC.	0	4	4
BOXMAN		13	
BREAKMAN	60	15	75
DIR OF RACING	0	1	1
CHART WRITER	0	2	2
COMPUTER OP.	0	0	0
CLERK OF SCALES	1		
CORPORATION	25	14	39
FEED STORE	0	2	2
FILM PATROL	0	3	3
KENNEL HELPER	0	59	59
KENNEL MASTER	1	11	12
KENNEL NAME	26	20	46
LEAD OUT	63	62	125
LURE OPERATOR	1	1	2
MUTUEL EMPLOYEE	0	0	0
OWNER	119	240	359
PADDOCK JUDGE	1	4	5
PATROL JUDGE	2	7	9
RACING SEC.	2	3	5
STARTER	0	9	9
TABLE GAMES	0	0	0
TOTE OPERATOR	0	0	0
TRAINER	57	72	129
VENDOR		3	
VET ASSIST	3	10	13
Total	1,583	1,336	2,919
			72

**West Virginia Racing Commission** 

900 Pennsylvania Avenue Suite 533

Charleston WV 25302

Office 304.558.2150 Fax 304.558.6319

Web Site: <a href="https://www.racing.wv.gov">www.racing.wv.gov</a>